
# Sukup Fans and Heaters













- Axial Fans and Heaters
- Centrifugal Fans and Heaters
- Double-Inlet Fans
- In-Line Centrifugal Fans

# Sukup Axial Fans

#### More For Your Money!

Compare! Not all fans are alike. Sukup Axial Fans give the highest airflows at low cost. Sukup high performance axial fans are ideal for lower static pressures found in aeration or in-bin drying. Sukup also backs their fans with a two-year warranty on components.

#### Ensuring Top Quality

 All Sukup Fans and Heaters are thoroughly tested prior to shipping.

#### Engineered for High Performance

- Cast aluminum blades produce high airflow efficiently, and economically.
- The 3500 RPM motors used in Sukup Axial Fans have been specially engineered for Sukup's high-performance blades.

#### Close Blade Tip Clearance

- Unique, square end plates maintain the accurate roundness of the housing to allow closer fan blade tip clearance.
- The close tip clearance increases airflow by preventing air from blowing back through the area between the blade and the housing.
- Square end plates also give uniform support all around the housing while eliminating legs that concentrate stress and distort the housing.

#### High Efficiency



- All fan blades are precision-balanced for vibration-free operation. The large hub on the blade prevents back leakage of air at higher static pressures.
- Blades are secured to the motor shaft with

Trantorque bushings to ensure the most secure attachment, as well as serviceability.



- Patented built-in venturi (air intake) on 24" and larger fans increases airflow. (Patent #5,615,999)
- Sturdy, convenient handles on 24" & 28" fans make them easier to install and move. (Patent #6,857,850)
- Plated screen guard bolts over air intake for added safety.



- Galvanized housings resist rust.
- Sukup housings are huck bolted together for more solid, secure assembly. Other companies use common nuts and bolts that can work loose over time.



- Sukup 12"-18" Fans are ideal for applications where static pressure is less than 2".
- Totally-enclosed motors have been designed for years of trouble-free operation.
- Fans can easily be mounted to push or pull air.
- Trantorque bushings allow easy installation -only one nut to tighten and no keys to put in.

### **Aeration Fans**

- 12" and 14" fans come wired with cord. 18" is available with or without controls.
- Change wiring easily on the dualvoltage motor, since the connection box is on the end of the motor, rather than on one side.

12"	3/4 or 1 hp
14"	1 ½ hp
18"	2 or 3 hp



# More Airflow for Your Money

Sukup 24" and 28" fans are designed for grain drying at lower static pressures. Not only do these fans easily adapt to Sukup Heaters, but they may also be used alone for pressure aeration. The 24" and 28" fans have all of the features listed on the previous page as well as:

 Maximum airflow at lower static pressures.

### **Drying Fans**

- Inlet venturi to improve air intake.
- 230 volt 1 or 3 phase or 460 volt 3 phase. 575 or 208 volt also available.
- Heavy-duty motors for dependable operation.
- CSA and CE models available.
- Controls are standard.
- For pressure aeration only. Not for suction aeration.



#### 38" & 44" Low-Speed Fans

- Sukup 38" and 44" fans are ideal for roof dryers and other shallow grain depth applications.
- High airflow at low static pressure
- Quieter than high speed axials.
- Excellent for drying crops such as ear corn, nuts, onions or any other crop dried at shallow grain depths in flat storage facilities.

### **Axial Heaters**





- Starfire-type burner provides critical gas and air mixture for high efficiency and even heat distribution.
- Sukup Heaters ignite quickly, even at low gas pressures.
- Three-year warranty on the solid state circuit board.
- Thermostat, humidistat, highlow thermostat or modulating valve available.
- Air straightening vanes provide better heat distribution.
- Galvanized housings resist rust.
- CSA models available.
- Available for use with vapor propane, liquid propane (with vaporizer) or natural gas.
- Two-way adjustment on vaporizer allows operation over a wider range of outside temperatures.
- The exclusive Sukup vaporizer high limit features a manual reset, so you can tell if the vaporizer needs to be adjusted.



Approximate Temperature Rise: high-temp models: 50° - 180°F low-temp models: 25° - 75°F super-low temp models: 10° - 30°F  Stainless Steel Flame Sensor is more reliable and will last longer than flame probes.



- Extra safety features increase reliability.
  - Transition high limit shuts off heater if the temperature entering the bin gets too hot
  - Pressure relief valves
  - Vapor high limit
  - Burner high limit
  - Purge delay
  - Spring-loaded solenoids
  - Grounded electrical components.
- Optional Differential Controller limits plenum temperature to within 10° of ambient air temperature. Use with super low temperature heaters.
- Optional Deluxe Control Box includes a static pressure gauge and thermometer. Available as single or dual controls.
- Optional Dual Burner Controls are needed if there is more than one heater on a bin, so they cycle on and off together for even heat

## **Sukup Centrifugal Fans & Heaters**

Fans

Special airfoil

air due to the

Fan wheels are

statically and

design.

blades move more

backward-curved,

trouble-free operation.

non-overloading

**Details Make the Difference** 

 Adjustable leveling legs on single inlet fans allow easy



leveling and support while giving more flexibility for adjusting to inconsistencies in concrete.

- All Sukup Fans and Heaters are factory-tested for smoothness, motor performance and general operation prior to shipment to ensure that our customers are getting a top quality product that works properly from day one.
- Sukup engineers test motor amperage and temperature under long-term, maximum-load conditions to ensure that the motors will stand up under tough operating conditions.
- Sukup fan housings are made with heavy-duty galvanized steel to resist rust and stand up to the elements.
- Control boxes and motor mounts are also made of galvanized steel. These galvanized components make high-quality, longlasting fans.
- Single inlet fans from 3 - 40 hp.
- Two-year limited warranty on all Sukup fans.



• Exclusive lip easily connects the fan to the heater or transition to form an air-tight seal.



#### Top Quality Motors, Controls and Performance

dynamically balanced for smooth,

 Controls include: magnetic starter overload relay start-stop buttons 115v circuit to interlock heater with fan (7.5-50hp 1750 rpm)



- Direct motor drive for greater efficiency and less maintenance.
- Integral motor mount.
- Available models:

   phase, 230 volt
   phase, 230 volt
   phase 460 volt
   phase 460 volt
   hz and other voltages available upon request.
- All Sukup Fans and Heaters carry a two-year warranty.
  - CSA Models Available.
  - Plated screen guard over air intake for safe operation.
  - Curved spun inlet venturi improves efficiency.
     Green powder-coat paint over galvanized steel for ultimate rust prevention.
  - Transitions assemble easily with one wrench due to special nutserts.

#### Options

- CSA models available 3-20 hp, 1750 rpm and 3-50 hp, 350 rpm.
- Engine-driven models available.
- TEFC and Explosion-proof motors.
- Counter-balanced fan shutters recommended for multiple fan installations.



- Galvanized steel for long life.
- All seams overlap to prevent air leakage.
- Special nutserts are attached directly to the sheet metal, making assembly simple and convenient.
- Transitions that fit between bin stiffeners are available.



Ĥ

# #1 in Performance & Quality

### Highly Efficient Burning

- Extensive testing produced a heater that burns with an intense blue flame, allowing complete, clean combustion up to 6" of static pressure.
- Independent tests have shown that Sukup heaters burn within the highest efficiency range.
- A coiled vaporizer is available to burn liquid propane where more heat is required, such as in colder climates.
- Two-way vaporizer adjustment allows for operation over a wider range of outside
- temperatures.
  The exclusive Sukup vaporizer high limit features manual reset, so you can tell if the vaporizer needs to be readjusted.



#### Safety Features

Sukup heaters have more standard safety features than any other brands for your peace of mind.

- Pressure relief valves on piping.
- 30-second purge delay.
- Stainless steel flame sensor shuts off gas if flame is not present.
- Spring-loaded solenoids automatically shut off if temperature in transition gets too hot.
- Electrical components are grounded.
- The standard divided control box separates gas and electrical components while protecting them from the elements.



### Fuel Types

- Liquid Propane
- Vapor Propane
- Natural Gas regulator not included 3/4" pipe standard 1¼" required for lower gas pressures.
   CSA and CE Models available.

### Heaters

#### 20% Faster Drying


Placing the heater downstream, between the fan and transition, air goes through the fan and then is heated. Because air expands as it is heated, this design gives up to 20% greater drying capacity than an upstream heater placed on the fan inlet.

#### Easy Access Service Door

Sukup heater housings have a large service door to allow easy access to all heater components. A sight glass

in the top of the housing allows for easy inspection while burning.





### Low-Temp Heater

Sukup manufactures special downstream, low-temp heaters which operate on propane, rather than electricity.

- For equal cost, propane gives up to 70% more heat than electricity.
- Temperature rise of 25-75°
- More flexibility than an electric heater.



#### **Reliable Controls**

Sukup heaters feature a special solid state circuit board for simpler, more trouble-free operation.




Benefits of Sukup solid state controls include:

- The Sukup stainless steel flame sensor is more reliable and will last longer than flame probes.
- Unique, separate transformer produces an aggressive spark for reliable, easy ignition.
- Solid state circuitry allows additional safety features for greater reliability.
- Circuit board carries a three-year warranty.

#### Heater Control Options

- Thermostat cycles burner off and on. Not recommended for high temperature systems since cool air is blown into the bin when burner cycles off.
- To .
- Modulating valve automatically adjusts gas pressure to maintain constant drying temperature under the bin.
- High-Low continuous flame cycles between higher and lower gas pressures for more uniform temperature with greater reliability. Not for low temperature systems.
- Multiple heaters can be controlled from one control box using dual burner controls with optional gauges. This ensures that all heaters are cycling on and off together for even heat.
- Deluxe control box includes a static pressure gauge and thermometer, along with the temperature controller.



### **Centrifugal Fan Airflow Ratings**

#### **Double Inlet Fans**

- Sukup offers 30 hp and larger 1750 rpm Double Inlet Fans.
- Double-blade design blows away comparable single blade fans in airflow and efficiency. The double air inlet pulls air over the motor, completely utilizing motor heat in the process.
- Engine-driven fans are also available.



#### Sukup High Speed Fans

- Sukup also offers a full line of high speed (3500 RPM) centrifugal fans.
  - Ideal for deep grain depths, aerating small grains or where static pressure is high, as in commercial applications.
  - Totally-enclosed motors.
  - CSA models available in sizes 3 50 hp.

		Се	rtified Ai	rflow* fo	r 1750 R	PM Cent	rifugal F	ans - CF	Μ		
1750 rpm				St	atic Press	sure - incl	nes of wa	ter			
HP	0	1	2	3	4	5	6	7	8	9	10
3	5300	4500	3800	3400	3000	2600	0	0	0	0	0
5*	9500	8900	7650	6700	6000	5000	0	0	0	0	0
71⁄2*	12,000	11,300	10,400	9400	8500	7700	6700	0	0	0	0
10*	16,000	15,150	14,200	13,200	12,200	11,200	10,100	7800	3300	0	0
15*	18,000	17,000	16,100	15,200	14,300	12,700	11,700	11,100	8700	0	0
20*	23,600	22,800	21,750	20,650	19,600	18,500	17,200	15,800	14,500	12,000	0
25	24,100	23,200	22,300	21,300	20,300	19,300	18,200	17,100	16,000	14,000	0
30 sngl.	24,701	23,787	22,873	21,958	21,044	20,143	19,251	18,359	17,383	16,403	12,100
30 dbl.	34,000	32,200	30,300	28,600	27,000	25,500	23,500	21,800	19,500	16,700	13,700
40 dbl.	43,400	41,400	39,300	37,300	34,600	31,800	29,100	27,200	25,000	22,200	19,000
50 dbl.	54,000	50,800	47,400	44,000	40,600	37,400	34,000	30,800	28,600	25,800	20,500

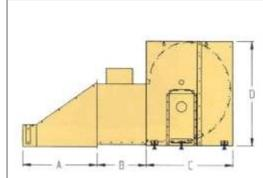
\*Sukup Manufacturing Co certifies that the airflow for designated fan models has been determined by an INDEPENDENT airflow testing laboratory.

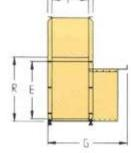
		Α	irflow fo	r 3500 F	RPM Ce	ntrifuga	I Fans -	CFM				
1750 rpm					Static P	ressure ·	· inches	of water				
HP	0	2	4	6	8	10	12	14	16	18	20	22
3	3300	2800	2400	1950	1350	900	0	0	0	0	0	0
5	4450	4050	3550	3000	2350	1550	0	0	0	0	0	0
71⁄2	5050	4600	4250	3850	3400	2900	2350	1650	0	0	0	0
10	7300	6850	6350	5800	5400	4700	3950	2400	0	0	0	0
15	10,050	9500	8850	8050	7350	6350	4750	2650	0	0	0	0
20	10,800	10,350	9850	9300	8700	8150	7550	6850	6150	5200	4100	0
30	14,500	13,800	13,000	12,300	11,600	10,800	10,200	9400	8400	7800	6800	0
30	19,000	18,300	17,200	16,200	15,300	14,300	13,100	11,700	9500	9000	7800	0
40	22,400	21,200	20,100	19,300	18,500	17,750	16,500	15,050	14,175	12,950	11,500	0
50	24,000	23,300	22,600	21,500	20,800	19,500	18,800	17,750	17,000	16,000	15,400	14,500

Centrifu	gal Heater M	Max BTU/H	1r.*	
Heater	Temp	l l	Fan Hors	sepower
Model	Rise	7.5-15	20	30-50
Hi-Temp	50-180°F	2.7M	3.7M	5.4M
Lo-Temp	25-75°F	.72M	.72M	1.44M
Super Lo-Temp	10-30°F	.3.M	.5M	1M

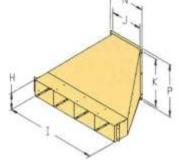


### **Centrifugal Fan & Heater Dimensions**









					17	'50 RPI	M Cent	rifugal	Fan Din	nensio	ns - ind	ches				
HP	Α	В	С	D	Е	F	G	н	I.	J	К	L	М	Ν	Р	R
3	36	-	31¾	36	19¾	12	291⁄2	11	45	24	34¾	26	16	28	38	24¾
5	36	-	42¼	50¾	27	15	321⁄2	11	45	24	34¾	26	20	28	38	30
71⁄2 Std.	36	24	42¼	50¾	29	18	38½	10¼	55¾	18½	29	29	22	22	31¼	32
71⁄2 HD*	36	-	_	_	_	—	_	11	45	24	34¾	_	_	28	38	-
10 Std.	36	24	42¼	50¾	29	18¼	39½	10¼	55¾	18½	29	31½	22	22	31¼	32
10 HD*	36	-	_	_	_	_	_	11	45	24	34¾	_	_	28	38	-
15 Std.	36	24	42¼	50¾	29	19¼	42¼	10¼	55¾	18½	29	31½	231⁄2	22	31¼	32
15 HD*	36	_	_	_	_	_	_	11	45	24	34¾	_	_	28	38	-
20 Std.	33	24	48¼	59¼	34¾	20	43	10¼	68¾	20¼	34	35	24¼	23¼	361⁄2	37¾
20 HD*	33	-	_	-	_	_	_	11	45	24	34¾	_	_	28	38	-
25 Std.	33	24	48¼	59¼	34¾	21	46	10¼	68¾	20¼	34	35	25¼	23¼	36½	37¾
25 HD*	33	-	_	_	_	_	_	11	45	24	34¾	-	-	28	38	-
30 Std.	36	28	48¼	59¼	34¾	24	48	10¼	68¾	20¼	34	35	28	23¼	361⁄2	37¾
30 HD*	36	-	_	_	_	_	_	11	45	24	34¾	-	-	28	38	-
30 Dbl.	48	24	49¼	59¼	34	42	80	14¼	100¼	42	34½	35	46	47	37	37¾
40 Dbl.	48	24	49¼	59¼	34	42	80	14¼	100¼	42	34½	35	46	47	37	37¾
50 Dbl.	48	24	49¼	59¼	34	42	84	14¼	100¼	42	34½	35	48	47	37	37¾
					0.5											

3500 RPM Centrifugal Fa	an Dimensions - inches
-------------------------	------------------------

HP	Α	В	С	D	Е	F	G	н	I.	J	K	L	М	Ν	Р	R
3	36	-	29¼	31¼	16¾	7	261⁄2	11	45	24	34¾	18	11¼	28	38	19
5	36	-	29¼	31¼	16¾	9	28	11	45	24	34¾	18	13	28	38	19
71⁄2	36	_	30	35¾	19	9	30	11	45	24	34¾	21¾	13½	28	38	221⁄2
10	36	-	30	35¾	19	11¼	32	11	45	24	34¾	21¾	15½	28	38	221⁄2
15	36	-	30	35¾	19	12	33	11	45	24	34¾	21¾	16	28	38	221⁄2
20	33	-	31¾	36	20	11	36	11	45	24	34¾	26	15	28	38	24¾
30	36	-	31¾	36	20	13¾	43½	11	45	24	34¾	26	18	28	38	24¾
40	36	_	42¼	50¾	27	15	45¼	11	45	24	34¾	26	20	28	38	30
50	36	-	42¼	50¾	29	15	45½	11	45	24	34¾	29	20	28	38	32
60	36	-	42¼	50¾	29	16	47	11	45	24	34¾	29	20¼	28	30	33

\*Heavy-Duty (HD) transitions are made of 14 gauge galvanized steel. They are narrower to fit between stiffeners on stiffened bins and for aeration tunnels.

Sukup Manufacturing Co. provides the information contained in this brochure to assist you in choosing the optimal equipment for your situation. Many factors, such as grain variety, maturity levels, cleanliness of the grain, various weather conditions, etc., can affect the performance of agricultural equipment and your results may vary. Thus, this information is not a guarantee of product specifications or performance. Based on these factors, Sukup specifications should only be used as estimates, and not as a warranty, express or implied, of how a particular Sukup unit will perform under your operating conditions. Because we are continuously improving Sukup products, changes may occur that may not be reflected in the specifications.



# **Sukup** In-Line Centrifugal Fans



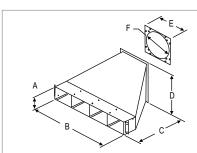
Sukup In-Line Centrifugal Fans are ideal for almost any high static pressure application, such as aerating or drying small grains, aerating tall bins, or cooling grains in roof dryer bins. In-Line Fans provide excellent airflow beyond the range of a standard axial, without the noise of an axial fan.

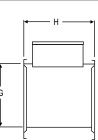
- Unique square end plates maintain the accurate roundness of the housing, give uniform support all around and eliminate the need for extra legs that concentrate stress and distort the housing.
- Rounded venturi makes airflow into the blade more efficient.
- Heavy-gauge, galvanized housings resist rust and ensure long life.
- 3500 rpm motor is specially-engineered for highperformance Sukup blades to ensure maximum airflow and long life. 1 or 3 phase available.

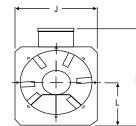
Sukup In-Line Fans also cost less than a standard centrifugal fan, so they're practical, as well as efficient. When you add to that the quality that's built into every Sukup fan, you can rest assured that you're getting positively the best value for your money.

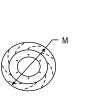
- Sukup In-Line Fans are more compact than standard centrifugal fans. This compact design makes them ideal for aeration on hopper bottom tanks.
- Sealed control box with start/stop buttons, magnetic starters, and overloads is standard on fans 4.5 hp or larger.
- Precision-balanced blades ensure smooth operation.
- Two-year warranty. Sukup warrants fans for two years from the date of purchase.
- CSA (Canadian Standards Association) units available.

			Airflows	for In-Lin	e Centrif	ugal Fan	s - CFM								
				Sta	atic Pressu	ure (inche	s of wate	r)							
Dia.	HP	0	0 1 2 3 4 5 6 7 8												
18"	4.5	4450	3970	3480	3060	2630	1890	1075	-	-					
24"	5-7	6370	6100	5815	5480	5150	4935	4715	4375	3935					
24"	7-10	7645	7240	6830	6540	6245	5835	5440	5170	4470					
28"	10-15	9440	8850	8320	7850	7450	7110	6810	6540	6260					









		3500 RPM In-Line Centrifugal Fan Dimensions (inches)														
Dia.	Dia. HPABCDEFGHJKL															
18"	4.5	10¼	40¼	36	19½	19½	18¼	18 <sup>3</sup> / <sub>16</sub>	23¾	19½	24	9¾	14			
24"	5-7	10¼	55¾	38	31½	31½	24	24	24	281⁄2	371⁄2	16½	17			
24"	7-10	10¼	55¾	38	31½	31½	24	24	24	281⁄2	371⁄2	16½	17			
28"	10-15	10¼	55¾	38	31½	31½	24	<b>28</b> <sup>3</sup> / <sub>16</sub>	27	31½	41	18½	18½			

Different types of fans are designed for different operating situations. It is important to match the fan to your system. The chart below is designed to help in the decision-making process by comparing different fan types at

various static pressures. Your dealer can also help you make the right choice with their knowledge and the assistance of the Sukup Airflow and Drying Rates Program.

#### Fan Comparisons

			Stat	ic Pressu	ure (inch	ies of wa	iter)
Fan Type	HP	RPM	0	2	4	6	8
Axial	5-7	3500	12,800	10,300	6250	-	_
Centrifugal	71⁄2	1750	12,000	10,400	8500	6700	-
High-Speed Centrifugal	71⁄2	3500	5005	4600	4250	3850	3400
In-Line Centrifugal	5-7	3500	6370	5815	5150	4715	3935



### **Axial Fan & Heater Specifications**

				Airflov	ws for Ae	eration A	pplicatio	ons - CF	М						
N	lodel				Static	Pressure	e - inches	of water							
Dia.	HP	0	0.5 1 1.5 2 2.5 3 3.5 4 4.5 5												
12"	3/4	1900													
12"	1	2308	1963	1460	876	595	305	0	0	0	0	0			
14"	<b>1</b> ½	3132	2852	2526	2126	1511	1040	720	0	0	0	0			
18"	<b>1</b> ½- <b>2</b>	5450	4850	4250	3600	2800	2000	1500	1050	0	0	0			
18"	3	7000	6600	6150	5575	4850	3950	3100	2400	1900	1700	1300			

	Certified Airflows* for Axial Fans - CFM														
N	lodel			Stat	ic Pressure	- inches of v	water								
		0	0 1 2 3 4 5 6 7 8												
24"	5-7 hp	12,800	11,750	10,300	8600	6250	3350	1900	600	0					
24"	7-10 hp	15,200	13,750	12,250	10,500	7600	3900	2100	400	0					
28"	10-15 hp	19,050													

\*Sukup Manufacturing Co. certifies that the airflow for the fan models above has been determined by an INDEPENDENT airflow testing laboratory.

Airflows for Sukup Low Speed Axial Fans - CFM														
Model		Static Pressure - inches of water												
		0	0.5	1.0	1.5	2.0	2.5	3.0	3.5					
38"	15 hp	28,000	26,000	24,000	22,300	21,800	19,000	16,500	13,500					
44"	15 hp	42,000	40,000	36,000	32,000	27,500	22,300	14,300	_					
44"	30 hp	46,000	43,900	41,400	38,800	36,300	33,600	30,600	27,000					

|--|--|

	Axial Fan and Heater Dimensions - inches																				
Dia.	Α	В	С	D	Е	F	G	н	J	К	L	М	Ν	Р	Q	R	S	т	V	W	X
12"	10¼	40¼	36	20	20	12 <sup>3</sup> / <sub>16</sub>	14	14	7	14¾	14	16	12	14	_	_	_	18¼	18	20	-
14"	10¼	40¼	36	20	20	<b>14</b> <sup>3</sup> / <sub>16</sub>	16	16	8	16	16	16	14 <sup>3</sup> / <sub>16</sub>	16	-	_	_	18¼	18	20	-
18"	10¼	40¼	36	20	20	$18^{1}/_{16}$	19	19	10	24½	19	18¼	18 <sup>3</sup> / <sub>16</sub>	19	10	<b>24</b> <sup>1</sup> / <sub>4</sub>	<b>28</b> ½	18¼	18	20	19⁵/ <sub>8</sub>
24"	10¼	55¾	38	<b>31</b> ½	<b>31</b> ½	241/4	27	30	16½	38	<b>31</b> ½	<b>26</b> ½	24 <sup>3</sup> / <sub>16</sub>	30	16½	24¼	38	<b>28</b> ½	281/2	<b>31</b> ½	26
24"	11	47	38	31½	<b>31</b> ½	24¼	—	-	-	—	-	_	_	-	_	_	_	<b>28</b> ½	281/2	<b>31</b> ½	-
26"	_	_	_	-	_	<b>28</b> ½	_	-	-	_	_	_	26¼	<b>28</b> ½	14¼	241/4	36	<b>28</b> ½	<b>28</b> ½	<b>31</b> ½	271⁄4
28"	10¼	55¾	38	<b>31</b> ½	<b>31</b> ½	-	31	33	18¼	42	35 <sup>1</sup> / <sub>16</sub>	26	285/16	34	18¼	241/4	<b>41</b> ½	<b>28</b> ½	<b>28</b> ½	<b>31</b> ½	<b>29</b> ¾
28"	11	47	38	<b>31</b> ½	_	-	-	-	-	-	_	_	_	_	_	_	_	<b>28</b> ½	281/2	<b>31</b> ½	_
38"	14¼	100¼	<b>49</b> ¼	<b>38</b> ½	<b>41</b> ½	-	-	<b>42</b> ½	23	52	_	281/2	38	45	23⁵/ <sub>8</sub>	30	52	-	_	_	-
44"		-	-	_	-	-	-	481⁄2	28¾	60	_	291/4	44	53	28¾	30	60	-	-	-	-

# **Sukup** A Family Company

Sukup manufactures a full line of grain

bins from small, on-farm drying bins to

#### Sukup Manufacturing Company has

come a long way from its start in a welding shop in 1963. The company now has over 450,000 square feet of manufacturing space filled with the most advanced



metal fabricating equipment. This equipment is used to manufacture a full line of equipment for in-bin drying and storage, in addition to dryers and farm and commercial grain bins. The company continues to grow using the same innovative spirit that was its start over 45 years ago.

One thing that hasn't changed, though, is the personal component that comes from dealing with a family-owned company. We know what it's like to be a part of a family business and we work hard to help make your family successful.

Over 30% of Sukup employees have been with the company for more than 10 years. That adds up to centuries of experience you won't find with other grain handling equipment manufacturers. Being a family-owned company with many long-term employees allows Sukup Manufacturing to continue their dedication to their customers and providing them the best quality products and the best value for the money.

## commercial tanks for elevators and ethanol plants.

large, on-farm storage bins to



#### Sukup Grain Dryers

Sukup Grain Bins

Sukup Dryers, with patented Quad Metering Rolls and easy-to-use QuadraTouch<sup>™</sup> controls, dry your grain gently, accurately and efficiently.


#### A Fastir<sup>™</sup> Stirring Machine further

increases drying speed and eliminates overdried grain. A simple, dependable mechanical reversing switch makes the Fastir<sup>™</sup> the most trouble-free stirring machine sold.



#### The Sukup Sweepway<sup>™</sup> Power Sweep

Bin Unloading System unloads your grain quickly and is safer, since all controls are located outside the bin, so there's no reason to enter the bin.



Sukup Hawk Cut<sup>™</sup> Bin Floors and Z-Post or Super Supports provide a solid base for your grain. Sukup Hawk Cut<sup>™</sup> floors are extra-strong since no steel is removed while creating the open areas in the planks.



Warning! To prevent serious injury or death: • Keep all shields and service doors in place.

- Keep away from moving parts or hot surfaces.
- Frequently inspect all mechanical and electrical components.
- Lock out all power and have another person present whenever servicing equipment.
- Check for gas leaks before servicing.
- Never operate heater without airflow. Heater must be electrically interlocked with fan. When this is not possible, an air switch kit must be added to the heater.
- Maintain equal heat distribution throughout plenum area and check frequently.
  - Clean under floor a build-up of fines may cause a bin fire.
- Follow applicable safety regulations.





# Sukup Manufacturing Co. www.sukup.com Box 677 ■ 1555 255th St. Sheffield, IA 50475-0677 ■ Phone: 641-892-4222 Fax: 641-892-4629 ■ Email: info@sukup.com

Six Distribution Centers To Serve You Bestter Arcola, IL 61910 980 E. State Rte. 133 Phone: 217-268-3026 Fax: 217-268-3522

 Aurora, NE 68818

 a. 133
 1705 Hwy. 34 E.

 b.3026
 Phone: 402-694-5922

 522
 Fax: 402-694-5921

Cameron, MO 64429 7426 NE 352nd St. Phone: 816-649-2226 Fax: 816-649-2225 Defiance, OH 43512 7724 Rte. 66 N. Phone: 419-784-9871 Fax: 419-784-9872 Jonesboro, AR 72403 5917 E. Johnson Ave. Phone: 870-932-7547 Fax: 870-933-8946 Watertown, SD 57201 2701 Piper Ave. Phone: 605-882-6697 Fax: 605-884-0467